



#### Author

#### Abdul-Kareem J. Rashid

Physics Department, Facility of Science, Babylon University, Babylon, Iraq Email: dr.Abdulkaream@yahoo.com

#### Burak Y. Kadem

Physics Department, Facility of Science, Babylon University, Babylon, Iraq Email: <u>burakwh@yahoo.com</u>

**Keywords:** PVA composite; mechanical properties; solution casting method; ultrasonic frequency

# Effect of variable ultrasonic frequencies on some physical properties of Iraqi palm fiber PVA composite

#### Abstract

The palm fiber –PVA composite polymer membrane were prepared by solution casting method with different ratios of concentration in order to study the ultrasonic frequency affect on mechanical properties of this composite. Ultrasonic pulse technique of variable frequency (25,30,35,40,45 and 50 kHz) were performed ,some properties such as ultrasonic velocity, acoustic impedance ,bulk modulus ,transmittance and viscosity are decreasing with increasing frequency while absorption coefficient, relaxation time, compressibility and relaxation amplitude are increasing with increasing frequency .results shows that ultrasonic wave made degradation to the randomly coiled polymer chains ,when ultrasonic frequency increase there are more degradation that increasing the number of un-tie chains as a results of absorbing composite ultrasonic waves ,for this reason we pointed that palm fiber-PVA composite as a good ultrasonic absorber.

# Introduction

The study of composite materials mixtures consisting of at least two phases of different chemical compositions has been of great interest from both fundamental and practical standpoints, the macroscopic physical properties of such materials can be combined so as to produce materials with a desired average response (Z. M. Chen et al. 2011). Composite materials structural integrity can compromised via many mechanisms including presence of discontinuities or loss of mechanical properties. Ultrasonic methods are directly sensitive to these changes and can be used to assess the integrity of the composite structure(B. Boro 2009)Ultrasonic velocity measurements are relatively simple to make in bulk solids and can be related to the various elastic modules, especially for isotropic solids. For these bulk solids the sound speed may be weakly related to the crush or abrasion strength of the material (P.J. Coghill et al.2011) as the sound transmission depends on both the properties of the particles and their configuration care must be taken to understand the preparation of the sample for measurement. This includes shaking steps to consolidate the powder and prepare as uniform as possible configuration of the powders at measurement (P.J. Coghill et al.2011, P. Phillippe et al.2002) The absorption of ultrasound in polymer composite systems is governed by

local modes of motion and cooperative because of the existence of strong intermolecular interaction within the polymer (Al-Bermany 2005). Ultrasonic technique is good method for studying the structural changes associated with the information of mixture assist in the study of molecular interaction between two species; some of mechanical properties of different polymers were carried by some workers using ultrasonic technique (B. Boro 2009, Al-Bermany 2005, Hassun 1990). The manner in which the propagation of the ultrasonic wave is affected by structure of the material results in parameters that can lead to the characterization of the material. Several studies have demonstrated good relationship between the velocity of sound and mechanical properties of wood (Gerhards 1982 Bucur et al. 1994 Bucur 1995, Oliveira et al. 2002, Wang et al. 2003). Researchers conducted studies on the relationship between ultrasonic velocity and density of wood. These results showed different relationships between ultrasonic velocity and density as follows: velocity increases with increased density (Fabiana 2006); velocity is not affected by density (Mishiro 1996) and finally it decreases with increased density (Bucur et al. 1991) while(Faleh 2003) study the palm leaves as insulating material.

## **Experimental**

# **Sample Preparation**

PVA (Gerhard Buchman -Germany) with 99.3 % assay and Iraqi palm fiber as powder material were used in our study to make composite polymer membranes, Palm fiber is ground by electrical grinder type (FRITSCH- Germany) for 6 hours then the powder was separated by laboratory test sieve type (Endecott LTD. England) with size (0.038 mm) to separate the fine pieces from large one then the fine pieces were grounded again for 3 hours and separated by another test sieve type (wykeham farrance Slough, England) with size (150 µm) to obtain the palm fiber in powder, this composite prepared by a solution casting method. The appropriate weight ratios of PVA are constant (1gm) were dissolved in (20ml) distilled water under stirring and heat (90°C) for (1 hour) the palm fiber powder was added slowly with stirring to the solution with the ratios (0.1, 0.2, 0.3 0.4 0.5) gm, the resulting solution was stirred continuously until the solution mixture became a homogeneous at room temperature for (30 min.). Then the concentration under study were (0.004, 0.008, 0.012, 0.016 and 0.02 gm/ml). The composite polymer film is obtained by leaving the mixture solution in a Petri dish at room temperature for 1 week.

### Ultrasonic measurements

Ultrasonic measurements were made by pulse technique of sender-receiver type (SV-DH-7A/SVX-7 velocity of sound instrument) with different frequencies (25,30,35,40,45 and 50 kHz), the receiver quartz crystal mounted on a digital vernier scale of slow motion , the receiver crystal could be displaced parallel to the sender and the samples were put between sender and receiver. The sender and receiver pulses (waves) were displaced as two traces of cathode ray oscilloscope, and the digital delay time (t) of receiver pulses were recorded with respect to the thickness of the samples (x). The pulses height on oscilloscope (CH1) represents incident ultrasonic wave's amplitude (A<sub>0</sub>) and the pulses height on oscilloscope (CH2) represents the receiver ultrasonic wave's amplitude (A).

#### Theoretical calculation

The absorption coefficient ( $\alpha$ ) was calculated from Beer–Lambert law equation (Zong *et al.* 2002):

$$A/A_0 = e^{(-\alpha x)} \dots (1)$$

Where  $(A_0)$  is the initially amplitude of the ultrasonic waves, (A) is the wave amplitude after absorption, the transmittance (T) is the fraction of incident wave at a specified wavelength that passes through a sample was calculated from the following equation: (Dipak 2001):

$$T = I / I_0 \dots (2)$$

The relaxation amplitude of ultrasonic wave was calculated from the following equation where (f) is the frequency (Tomasz et al 2010):

$$D = \alpha / f^2 \dots (4)$$

The method of measuring the speed of ultrasound was by measuring the thickness of the sample and the time it takes inside the sample (Boutouyrie *et al.* 2009):

$$v = x / t ..... (5)$$

Where (x) is the samples thickness measured by digital vernier; (t) is the time that the waves need to cross the samples. The wavelength  $(\lambda)$  of the ultrasound waves inside the sample was calculated by the equation (David *et al* 2002):

$$\lambda = v / f \dots (6)$$

The acoustic impedance of a medium (Z) is a material property was calculated by this equation where ( $\rho$ ) is the density (Eric *et al.* 2009):

$$Z = \rho v ......(7)$$

The bulk modulus (B) of a substance measures and the substance's resistance to uniform compression, it is defined as the pressure increase needed to decrease the volume; its base unit is the Pascal (Pa.) was calculated by following equation (Siddhartha *et al.* 2011):

$$B = \rho v^2 \dots (8)$$

Compressibility ( $\beta$ ) is a measure of the relative volume change of a fluid or solid as a response to a pressure (or mean stress) change, it was calculated by this equation Hassina *et al.* 2009):

$$\beta = (\rho \ v^2)^{-1} \dots (9)$$

On the basis that all solids flow to a small extent in response to small shear stress, some researchers have contended that substances known as amorphous solids, such as glass and many polymers may be considered to have viscosity. This has led some to the view that solids are simply "liquids" with a very high viscosity; the viscosity of the samples was measured by using the equation (Kumagai *et al.* 2009, Al-Bermany 2009):

$$\eta_s = 3 \alpha \rho v^3 / 8 \pi^2 f^2 \dots (10)$$

The relaxation time ( $\tau$ ) was calculated from the equation (A. K. Al-Bermany 2009):

$$\tau = 4 \eta_s / 3\rho v^2 \dots (11)$$

# Results and discussions

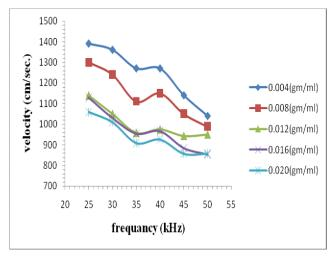
Ultrasonic velocity was determined versus different frequencies and concentrations of Iraqi palm fiber as

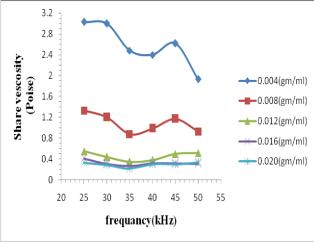
shown in Fig. (1), the velocity are decreasing with frequency increasing this could be attributed to ultrasonic wave made degradation to the polymer chains, chain breaking of the polymer results in a slight decrease in the tensile properties which can be attributed to the decrease in the number of tie-chains (Tomasz et al 2010, E.Foled et al. 1988, Formageau et al. 2003) Since frequency related to energy ,when the frequency increases incident energy also increases then degradation must increasing which reduced the number of tie-chains, so the velocity decreased. Fig. (1) also show that the composite at (0.004 gm/ml) concentration had higher value of velocity with respect to other concentrations, this attributed that as concentration increases there must be more degradation by ultrasonic increasing the broken chains that give composite more elasticity which reduced the velocity, so lower concentration have higher velocity (E.Foled et al. 1988) this behavior same to that obtained by (Al-Bermany 2009 A. K. Al-Bermany 2009) for other polymers. Share viscosity of this composite is decreasing with increase of frequency as shown in Fig. (2), this could be attributed that hydrogen bonding of water attached to oxygen sites ,this lead to salvation sheaths and increase the size of the molecules that reducing velocity increasing frequency reducing tensile properties by increasing degradation that lead to decrease viscosity.(Bucur et al. 1994, Hasun 1989) The wavelength of ultrasonic is decreasing with increasing frequency as shown in Fig. (3) Since wavelength inversely related to the frequency. The compressibility of the samples were calculated using Laplace equation no.(9) the compressibility increasing with the increase of ultrasonic frequency as shown in Fig.(4) this attributed that ultrasonic wave transfer as compression and rarefaction, these made degradation to the polymer chains that randomly coiled and the broken chains compresses during ultrasonic propagation that reduces molecules conformations since more degradation happen at high frequency that increasing elasticity so it is easy for molecules to be compressed. (Hasun 1989, Al-Bermany 2004). The bulk modulus are decreasing with frequency increasing a shown in Fig.(5), this could be attributed to the amount of contraction is governed by the compressibility, which is dependent on the intermolecular forces and because of the compressibility is inversely related to the bulk modulus by means of equations (8 and 9) so there are decreasing in bulk modulus with increasing frequency(Hassina et al. 2009). Fig.(5) shows that lower concentration has higher bulk modulus values since decreasing palm fiber concentration means there are more vacancies that make polymer chains that randomly coiled have higher bulk modulus(Wiggens et al. 1986) .Fig.(6) shows that transmittance are decreasing with frequency increasing ,this attributed when frequency increasing the energy increasing that made more degradation and ultrasonic energy transfer as compression and rarefaction so the untie chains damping these propagated waves then reducing transmittance, also Fig.(6) shows the lower palm concentration (0.004gm/ml) has high transmittance value since there are more vacancies according to low palm concentration and little degradation those increased ultrasonic wave transmittance. The absorption coefficient of the ultrasonic waves are increasing with increasing frequency as shown in Fig.(7), this attributed when the frequency increasing the vibration increasing causes increasing and decreasing in pressure relative to atmospheric pressure. The compression and rarefaction decreasing by displacement of the molecules from their equilibrium positions so as a result to high frequency there are more degradation to polymer chains then increasing in absorption by composite, this agree with decreasing transmittance, this behavior same to that obtained by (Al-Bermany 2010 ,Al-Bermany 2009 ,Hasun 1989). Fig. (7) Also shows that high palm concentration has lower value absorption coefficient since increasing palm concentration fills vacancies between polymer molecules and restricted the molecules movement, this lead to reduce elasticity and increasing tensile stress of the composite then reducing absorption coefficient (Joel et al. 2009). Relaxation amplitude is increasing with the increasing of frequency as shown in Fig.(8) this attributed that absorption coefficient are increasing with frequency increasing since compression and rarefaction decreasing by displacement of the molecules from their equilibrium positions so increasing frequency lead to increase molecules displacements then relaxation amplitude of the excited molecules must be increasing then increasing the relaxation time for displaced molecules to be stated in their positions as shown in Fig. (9). Fig. (8) Also shows that the lower concentration has high relaxation amplitude since there is little palm fiber in composite there are more vacancies between polymers chains that made these molecules to vibrated and displaced higher than that of high concentration, so it has high relaxation amplitude (E.Foled et al. 1988), this results agree with increasing absorption coefficient. Fig. (9) Also shows that lower concentration has higher relaxation time since it has higher relaxation amplitude. The specific acoustic impedance is decreasing with increasing frequency as shows in Fig.(10) , this attributed that ultrasonic waves made degradation to the polymer chains that resist the waves to transfer and gave the membrane good acoustic impedance(A.K.Al-Bermany 2009, Wiggens et al. 1986, Al-Bermany 2010) .Fig.(10) also shows that the lower concentration of palm fiber has higher values of acoustic impedance ,because there are more vacancies in the membrane that decreasing elasticity and impedance (A.K.Al-Bermany 2009), but at high concentration these vacancies filled with palm fiber that make membrane to be good medium to transfer ultrasound waves.

© AESS Publications, 2011 Page 361

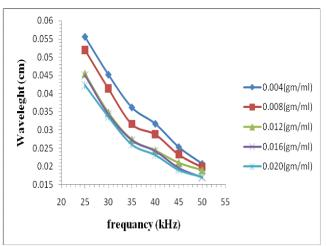
## Conclusion

- Results shows that palm fiber PVA composite good absorber membrane for different range of ultrasonic frequency and can be applied in different surfaces that need this property.
- 2. Palm fiber –PVA composite damping ultrasound velocity for different range of frequencies.
- 3. Palm fiber PVA composite is not good medium for transferring ultrasonic waves and not good transmittance.
- 4. This composite have strain as a result of ultrasonic stress because it compressed for increasing frequency.



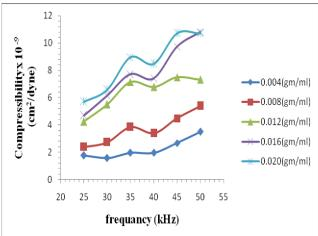


Fig(1) Ultrasonic velocity due to frequancy

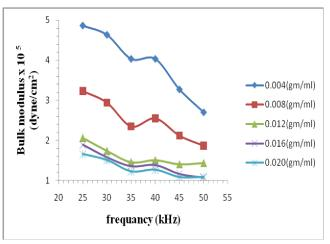


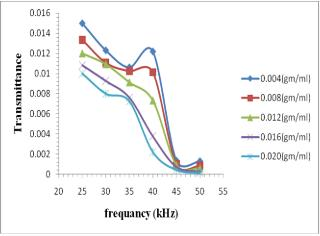
Fig(3) Wavelenght due frequancy

Fig(2) Share viscosity due frequancy

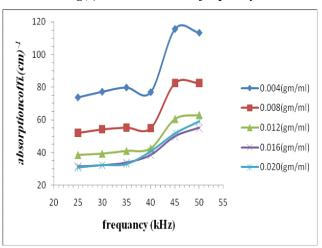


Fig(4) Compressibility due frequancy

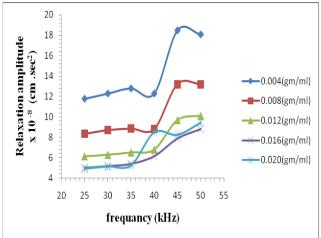




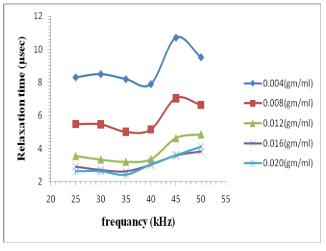
Fig(5)bulk modulus due frequancy



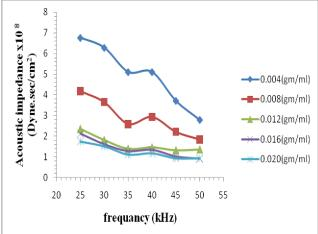
Fig(6)transmittance due frequancy



Fig(7)absorption coeffi. due frequancy



Fig(8)relaxation amplitude due frequancy



Fig(9)relaxation time due frequancy

Fig(10)acoustic impedance due frequancy

© AESS Publications, 2011 Page 363

## References:

- **Z. M. Chen, S. J. Pan, H. J. Yin, L. L. Zhang, E. C. Ou, Y. Q. Xiong, W. J. Xu (2011)**," Facile synthesis of super hydrophobic TiO<sub>2</sub>/polystyrene core-shell microspheres" EXPRESS Polymer Letters, Vol. 5, No. 1 pp.38–46.
- **B. Boro Djordjevi (2009)** "Ultrasonic characterization of advanced composite materials" the 10<sup>th</sup> International Conference of the Slovenian Society for Non- Destructive Testing (Application of Contemporary Non-Destructive Testing in Engineering), Ljubljana, Slovenia, pp. 47-57.
- **P.J. Coghill and P. Giang (2011)** "Ultrasonic velocity measurements in powders and their relationship to strength in Particles formed by agglomeration" Powder Technology 208 pp. 694–701
- **P. Phillippe and Bidea (2002)** "Compaction dynamics of a granular medium under vertical tapping" Europhys .Lett. Vol.60,No. 6, pp. 77–83.]
- **Al-Bermany K. J.(2005)** "visco relaxation study of gamma effect on polyethylene oxide by ultrasonic "Journal of Babylon University.Vol.2, no.3.pp.23-29.
- **Hassun S.K.** (1990) "visco relaxation studies of polystyrene solutions in different solutions by ultrasonic", acta polymerica, Vol.41,No.8.
- **Gerhards**, C.C.(1982) "Longitudinal stress waves for lumber stress grading: factors affecting applications", state of art. Forest Products Journal, Vol. 32, No.2, pp. 20–25.
- **Bucur, V. and Bo"hnke, I.,(1994)** "Factors affecting ultrasonic measurements in solid wood". Ultrasonic ,Vol. 32,No.5,pp. 385–390.
- **Bucur**, V.(1995) "Acoustics of Wood". CRC Press Inc., New York.
- Oliveira, F.G.R., Campos, J.A.O and Sales, A. (2002) "Ultrasonic measurements in Brazilian hardwood". Materials Research, Vol. 5,No.1, pp. 51–55.
- Wang, S.Y., Lin, C.J. and Chiu, C.M.(2003) "The adjusted dynamic modulus of elasticity above the fiber saturation point in Taiwania plantation wood by ultrasonic-wave measurement". Holzforschung., Vol.57 No.5,pp.547–552.
- **Fabiana Goia Rosa de Oliveira, Almir Sales(2006)** "Relationship between density and ultrasonic velocity in Brazilian tropical woods", Bio resource Technology Vol.97, pp. 2443–2446.
- **Mishiro A.(199)** "Effect of density on ultrasonic velocity in wood". Mokuzai Gakkaishi,vol. 42 ,no.9,pp. 887–894.
- 14. Bucur, V. and Chivers, R.C.(1991)"Acoustic properties and anisotropy of some Australian wood species". Acustica, Vol.75, No.1, pp. 69–75.

- **Faleh A. Al-Sulaiman (2003)** "Date palm fiber reinforced composite as a new insulating material" John Wiley & Sons, Ltd. Vol. 27, Issue 14, pages 1293–1297.
- **Zong fang Wu1 and Dong C. Liu (2001)** "Method of improved scatterer size estimation without attenuation known a priori", IEEE,,vol.8 ,no.10.
- **Dipak Basu (2001)** "Dictionary of pure and applied physics", CRC Press.
- **Tomasz Hornowski, Arkadiusz Józefczak "Andrzej Skumiel and Mikolaj Łabowski (2010)** " Effect of Poly(Ethylene Glycol) Coating on the AcousticProperties of Biocompatible Magnetic Fluid", Int J Thermo phys., Vol.31,No.1, pp.70–76.
- **Boutouyrie P, Briet M, Collin C, Vermeersch S and Pannier B. (2009)** "Assessment of pulse wave velocity ". Artery Research ,Vol.3,No.1, pp. 3–8.
- David C. Cassidy, Gerald James Holton and Floyd James Rutherford (2002) "Understanding physics". Birkhäuser. pp. 339.
- Eric M. Strohm and Michael C. Kolios (2009) "Measuring the Mechanical Properties of Cells using Acoustic Microscopy" 31st Annual International Conference of the IEEE EMBS Minneapolis, Minnesota, USA.
- Siddhartha Roy , Alexander Wanner , Tilmann Beck Thomas Studnitzky and Gu"nter Stephani (2011) "Mechanical properties of cellular solids produced from hollow stainless steel spheres" J Mater Sci ,Vol.46,No.1, pp.5519–5526.
- Hassina Khelladi, Frédéric Plantier, Jean Luc Daridon and Hakim Djelouah (2009) "Measurements under High Pressure of Ultrasonic Wave Velocity in Glycerol, IEEE International Ultrasonic Symposium Proceedings,, pp.1567-1570.
- **Kumagai, Naoichi; Sadao Sasajima and Hidebumi Ito (2009)** Journal of the Society of Materials Science (Japan) (Japan Energy Society) Vol.27, No.293, pp. 157–161.
- **Al-Bermany (2009)** "Enhancement mechanical and rheological properties and some its different industrial applications "journal of college of education, Vol.5, No.3, pp.8-15.
- **A. K. Al-Bermany (2009)** "Enhancement of electrical and optical properties for carboxyl methyl cellulose and it's industrial applications", journal of college of education, Vo.2, no.4,pp.34-42.
- **E.Foled, M.Iring and F.tudds (1988)** "degradation of HDPE and LLDPE in closed mixing chamber", polymer Bulletin J.Vol.20, no.1 ,pp.89-96.
- Formageau J., Brusseau E. Vary D., Gimenez G. and Chartre P.(2003) "characterization of PVA cryogel for

intravascular ultrasound elasticity imaging", IEEE transactions on ultrasonic ferroelectrics and frequency control, Vol. 50, issue 10 pp. 1318-1324.

**Hasun S.K.(1989)** "Ultrasonic study and visco-relaxation of PVA", British polymer Jouranal, vol.21No.1 pp.333-338.

**Al-Bermany E. (2004)** "Gamma radiation effect in some physical properties of polymer zanthan cellulose "M.Sc. thesis, Baghdad university.

Wiggens P.M. and Van Ryn R.T. (1986) "the solvent properties of water in desalination membrane", Journal of Macromolecules Sci.-Chem. A23, 875-905.

**Al-Bermany K.J.(2010)** "Enhancement of mechanical properties using gamma radiation for HEC polymer", Journal of college of Education ,Babylon university ,vol.1,no.5.pp.35-41.

Joel Mobley,Richard A. Mack,Joseph R. Gladden,P and Raju Mantena (2009) "Determination of power-law attenuation coefficient and dispersion spectra in multi-wall carbon nanotube composites using Kramers–Kronig relations", J. Acoust. Soc. Am., Vol. 126, No. 1, pp. 92–97.

© AESS Publications, 2011 Page 365

#### Aims and Scope

The Journal of Asian Scientific Research is a monthly, peer-reviewed international research journal which deals with empirical as well as theoretical issues. The editors welcome papers in all the major issues including:

- · Research Articles and Reviews Article
- · Scientific Commentaries in the Fields of Applied and

Theoretical Sciences

- · Biology
- · Chemistry
- · Physics
- · Zoology
- Medical Studies
- · Environmental Sciences
- · Geology
- · Engineering

- Short Communications
- Computer Science
- · Social Sciences
- · Natural Sciences
- · Technological Sciences
- · Linguistics
- Medicine
- · Industrial
- · Mathematics
- · Statistics
- · All other Applied and Theoretical Sciences

#### Indexed / abstracted in

- · J-Gate
- · New Jour
- · ULRICHS WEB Global Serials Directory

#### **Instructions for Authors**

All articles are subject to a double blind peer-reviewed process. Manuscripts are invited from academicians, researchers and practitioners for publication consider in all areas related to applied sciences. The each manuscript must include 200 to 400 words abstract. Articles are accepted only in MS-Word format.

Authors are requested to prepare their articles by following the guidelines given below:

Author(s) introduction: Should be on a separate page consisting of full name, position, affiliation, and e-mail address

Font Size: 12 points with double spacing

- 1. Heading 16 point font sizes
- 2. Sub Heading 14 point font sizes
- 3. Text 12 point font sizes

Format: Times New Roman Length: Maximum 7,000 words

**Title:** Should be impressive and not lengthier **Abstract:** Should be 200 to 400 words

Keywords and JEL code: Most appropriate keywords and code should be used. JEL Code Equations, Tables and Diagrams: Should be clear & accurate and on the right place

Reference: Should be completed according to the following guidelines

Arrow, K. (1970) "The Organization of Economic Activity: Issues Pertinent to the Choice of Market Versus Non-market Allocations" in Public Expenditure and Policy Analysis by R.H. Havenman and J. Margolis, Eds., Markham: Chicago, pp. 67-81

**Benabou, Roland (1994)** "Education, Income Distribution, and Growth: The Local Connection". NBER working paper number 4798

Berglas, E. (1976) "Distribution of tastes and skills and the provision of local public goods". Journal of Public Economics Vol. 6, No.2, pp.409-423.

Edgeworth, F.Y. (1881) Mathematical Psychics, Kegan Paul: London.

Mas-Colell, A and J. Silvestre (1991) "A Note on Cost-Share Equilibrium and Owner- Consumers" Journal of Economic Theory Vol.54, No.1,pp. 204-14.

Appendix: At the end of the paper

Author(s) pays a publication fee USD \$ 100 for each accepted article